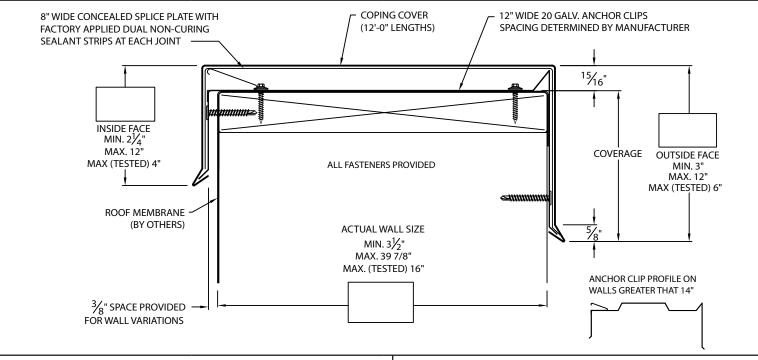


SNAP COPING

FLAT



APPROVALS*

ANSI/SPRI/FM 4435/ES-1 Test Pressures listed in notes

MATERIAL*

Color: _____ ☐ 24 Ga. Galv. Steel ☐ 22 Ga. Galv. Steel Finish: ☐ .040" Aluminum Substrate: (For Top Fasteners)

☐ .050" Aluminum If substrate is not ☐ .063" Aluminum

□ Wood given, wood fasteners ☐ Masonry will be provided. ☐ Metal ☐ OTHER: _____

QUANTITIES

Accessory Type* : Quicklock (Default) Welded (Surcharge)

Lineal Feet (12'-0" Lengths)

Outside Miter (90°)

Inside Miter (90°)

Right Endcaps

Left Endcaps

_____ Right Endwall Flashing (Coping Version)

Left Endwall Flashing (Coping Version)

Right Endwall Flashing (Splice Plate Version)

Left Endwall Flashing (Splice Plate Version)

* NOTES

- Oil canning can occur on larger face heights and wall widths; recommend 22 Ga.,.050" or .063" Aluminum for face height over 8" or wall width over 12".
- 24 Ga. and .040" Aluminum covers available for wall sizes 3.5" to 24" ONLY
- Unless otherwise noted, fabrication of miters and accessories are furnished standard utilizing a non-penetrating quicklock joint, then factory sealed watertight
- Welded accessories require a minimum material thickness of .050" Aluminum
- For non-90 miters, see separate print approval
- Product should be installed per provided installation instructions
- ANSI/SPRI/FM 4435/ES-1 test pressures up to 226 psf (Horizontal) and 391 psf (Vertical)

	_			
_	_	IC/T	INFO	
		. – .		
_	—			,

i koseci iiti o
Project Name:
Architect:
Roofing Contractor:
Project Type:
By selecting this box you have verified and confirmed that dimensions, sizes, and quantities are correct. All

confirmed that dimens	ons, sizes, and quantities
are correct. All	
products will be	

installed in strict accordance with printed instructions.

Date:

Mule-Hide Products

1195 Prince Hall Drive Beloit, WI 53511 800-786-1492 www.mulehide.com

To submit a quote request, please contact your local TM or email mhquotes@metalera.com.

SHT# _____ of ____ DATE: 03/21/24

DRN BY: JJC

CKD BY: MM

DWG #: 52011-42333

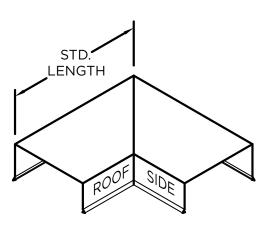


SNAP COPING

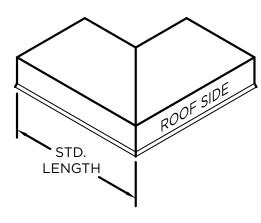
STANDARD ACCESSORIES

18"

ENDCAP (LEFT HAND SHOWN)

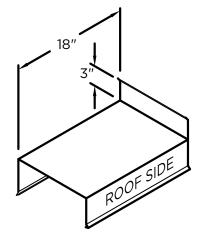




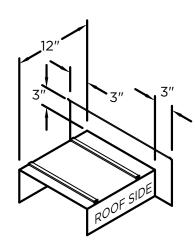


INSIDE MITER

MITER STANDARD LEG LENGTH: WALL SIZE + 9 $\frac{5}{8}$ " = LENGTH



ENDWALL FLASHING
COPING VERSION
(RIGHT HAND SHOWN)



ENDWALL FLASHING
SPLICE PLATE VERSION
(RIGHT HAND SHOWN)
(AVAILABLE ONLY IN
.040" WELDED, PAINTED
TO MATCH COPING)

NOTES

Additional accessories are available including:

- Transition Miters
- Straight Transition Miters
- "T" Miters
- "Z" Miters
- Step-up Miters
- Peak / Valley Miters
- Pilaster Caps
- Radius Coping
- Arched Coping

For additional accessory requirements, attach sketches or call manufacturer for assistance.

Mule-Hide Products 1195 Prince Hall Drive

Beloit, WI 53511 800-786-1492 www.mulehide.com

To submit a quote request, please contact your local TM or email mhquotes@metalera.com.

SHT# of	-			
DATE: 03/21/24				
DRN BY: JJC	-			
CKD BY: MM	-			
DWG #: _52011-42333	_			

REV: